

Optical Network Transceiver Innovator

8.5Gb/s SFP+ Fibre Channel Optical Transceiver GPP-318G-LRC

Features

- Up to 8.5Gb/s bi-directional data links
- Hot Pluggable SFP+ footprint
- Built-in digital diagnostic functions
- 1310nm DFB laser transmitter
- Duplex LC connector
- Up to 10km on 9/125um SMF
- Single 3.3V power supply
- Operating case temperature: 0 to 70°C
- RoHS6 compliant (lead free)

Applications

• Tri Rate 2.125/4.25/8.5Gbs Fiber Channel



Product description

Gigalight GPP-318G-LRC SFP+ transceivers are designed for use in Fiber Channel links up to 8.5 Gb/s data rate and up to 10 km link length. They are compliant with FCPI-4 Rev. 8.00 and SFF-8472 Rev 10.2, and compatible with SFF-8432 and applicable portions of SFF-8431 Rev. Gigalight GPP-318G-LRC Digital diagnostics functions are available via a 2-wire serial interface, as specified in SFF-8472, which allows real-time access to device operating parameters such as transceiver temperature, laser bias current, transmitted optical power, received optical power and transceiver supply voltage. 3.0. The product is RoHS compliant and lead-free per Directive 2002/95/EC.



Http:// www.gigalight.com.cn

Optical Network Transceiver Innovator

Absolute Maximum Ratings

These values represent the damage threshold of the module. Stress in excess of any of the individual Absolute Maximum Ratings can cause immediate catastrophic damage to the module even if all other parameters are within Recommended Operating Conditions.

Parameters	Symbol	Min.	Max.	Unit
Supply Voltage	V _{CC}	0	+3.8	V
Storage Temperature	Тс	-40	+85	°C
Operating Case Temperature	Тс	0	+70	°C
Relative Humidity	RH	0	85	%

Operating Conditions

Parameter	Symbol	Min.	Typical	Мах	Unit
Supply Voltage	Vcc	3.0	3.3	3.6	V
Supply current	Icc		200	300	mA
Operating Case Temperature	Tc	0	25	70	°C
Module Power Dissipation	Pm	-	0.7	1.1	W

Notes:

1. Supply current is shared between VCCTX and VCCRX.

2. In-rush is defined as current level above steady state current requirements.

Low Speed Characteristics

Parameter	Symbol	Min.	Typical	Max	Unit
Power Consumption				1	W
	VOL	0		0.4	V
TX_Fault,RX_LOS	VOH	Host_Vcc-0.5		Host_Vcc+0.3	V
	VIL	-0.3		0.8	V
TX_DIS	VIH	2.0		VCCT+0.3	V
	VIL	-0.3		0.8	V
RS0,RS1	VIH	2.0		VCCT+0.3	V



Http:// www.gigalight.com.cn

Optical Network Transceiver Innovator

Optical characteristics

Parameter	Symbol	Min.	Typical	Max	Unit	Ref.	
Transmitter							
Output Opt. Power,8.5 Gb/s	Po	-8.4		+0.5	dBm	1	
Optical Wavelength	λ	1285		1345	nm	2	
Side Mode Suppression Ratio	SMSR _{min}	30			dB	2	
Optical Modulation Amplitude	OMA	290			uW	2,3	
Transmitter and Dispersion Penalty, 8.5 Gb/s	TDP			3.2	dB	4	
		Receiver					
Unstressed Receiver OMA Sensitivity, 8.5 Gb/s	RSENSr			0.042	mW	5	
Average Received Power	Rx _{MAX}			+0.5	dBm		
Optical Center Wavelength	λC	1260		1360	nm		
Return Loss		12			dB		
LOS De-Assert	LOSD			-18	dBm		
LOS Assert	LOSA	-30			dBm		
LOS Hysteresis		0.5			dB		

Notes:

1. High Bandwidth Mode. Class 1 Laser Safety per FDA/CDRH and EN (IEC) 60825 regulations.

2. Also specified to meet curves in FC-PI-4 Rev 8.001 Figures 21, 22, and 23, which allow trade-off between wavelength, spectral width and OMA.

3. Equivalent extinction ratio specification for Fibre Channel. Allows smaller ER at higher average power.

4. For 8.5 Gb/s operation, Jitter values for gamma T and gamma R are controlled by TDP and stressed receiver sensitivity.

5. Measured with conformance signals defined in FC-PI-4 Rev. 8.00 specifications. Value in OMA. Measured with PRBS 27-1 at 10-12 BER.



Http:// www.gigalight.com.cn

Optical Network Transceiver Innovator

Electrical characteristics

Parameter	Symbol	Min.	Typical	Max	Unit	Ref.
Supply Voltage	V _{CC}	3.00		3.60	V	1
Supply Voltage	Icc		200	300	mA	1
		Transmit	ter			
Input differential impedance	R _{in}		100		Ω	2
Single ended data input swing	V _{in,pp}	150		900	mV	
Transmit Disable Voltage	VD	2		V _{CC}	V	
Transmit Enable Voltage	V _{EN}	Vee		Vee+0.8	V	3
		Receive	r			
Single ended data output swing	Vout,pp	300		800	mV	4
Data output rise/fall time,8.5 Gb/s	T _r ,t _f			60	ps	5
LOS Fault	V _{LOS fault}	2		VCC _{HOST}	V	6
LOS Normal	V _{LOS norm}	Vee		Vee+0.8	V	6

Notes:

1. Module power consumption never exceeds 1W.

- 2. AC coupled.
- 3. Or open circuit.
- 4. Into 100 ohm differential termination.
- 5. 20 80 %.

6. LOS is LVTTL. Logic 0 indicates normal operation; logic 1 indicates no signal detected.

General Specifications

Parameter	Symbol	Min.	Typical	Max	Unit	Notes
Data Rate	DR	2.125		8.5	Gb/sec	1
Bit Error Rate	BER			10 ⁻¹²		2
Max. Supported Link Length on 9/125 μm SMF	L		10		Km	3

Notes:

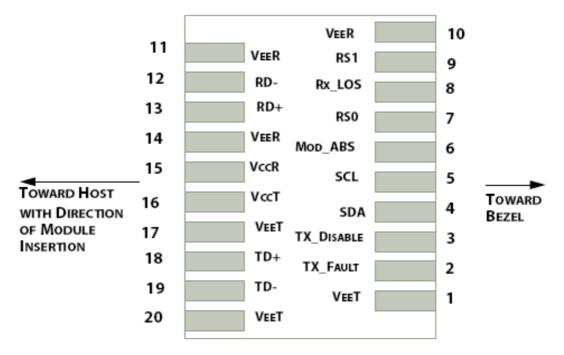
1. 2x/4x/8x Fibre Channel compliant.

2. Tested with a PRBS 2⁷-1 test pattern.

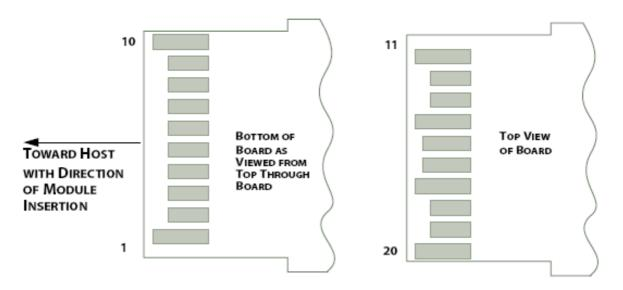
3. Distances are based on FC-PI-4 Rev. 8.00^a and IEEE 802.3 standards.



Optical Network Transceiver Innovator











Http:// www.gigalight.com.cn

Optical Network Transceiver Innovator

Pin	defin	ition

Pin	Symbol	Name/Description
1	VEET [1]	Transmitter Ground
2	Tx_FAULT [2]	Transmitter Fault
3	Tx_DIS [3]	Transmitter Disable. Laser output disabled on high or open
4	SDA [2]	2-wire Serial Interface Data Line
5	SCL [2]	2-wire Serial Interface Clock Line
6	MOD_ABS [4]	Module Absent. Grounded within the module
7	RS0 [5]	Rate Select 0
8	RX_LOS [2]	Loss of Signal indication. Logic 0 indicates normal operation
9	RS1 [5]	Rate Select 1
10	VEER [1]	Receiver Ground
11	VEER [1]	Receiver Ground
12	RD-	Receiver Inverted DATA out. AC Coupled
13	RD+	Receiver DATA out. AC Coupled
14	VEER [1]	Receiver Ground
15	VCCR	Receiver Power Supply
16	VCCT	Transmitter Power Supply
17	VEET [1]	Transmitter Ground
18	TD+	Transmitter DATA in. AC Coupled
19	TD-	Transmitter Inverted DATA in. AC Coupled
20	VEET [1]	Transmitter Ground

Notes:

[1] Module circuit ground is isolated from module chassis ground within the module.

[2].should be pulled up with 4.7k – 10k ohms on host board to a voltage between 3.15Vand 3.6V. [3]Tx_Disable is an input contact with a 4.7 k Ω to 10 k Ω pullup to VccT inside the module.

[4]Mod_ABS is connected to VeeT or VeeR in the SFP+ module. The host may pull this contact up to Vcc_Host with a resistor in the range 4.7 k Ω to10 k Ω .Mod_ABS is asserted "High" when the SFP+ module is physically absent from a host slot.

[5] RS0 and RS1 are module inputs and are pulled low to VeeT with > 30 k Ω resistors in the module.



Optical Network Transceiver Innovator

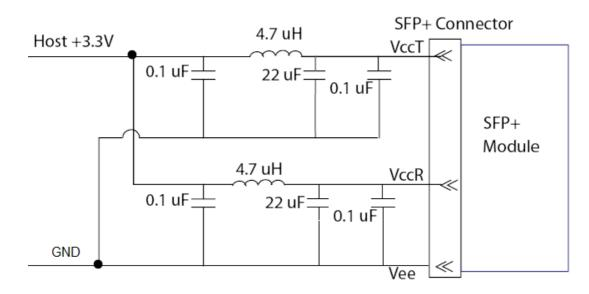


Figure3. Host Board Power Supply Filters Circuit

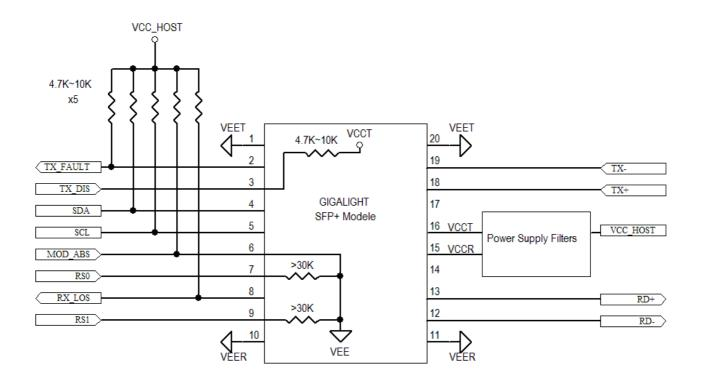
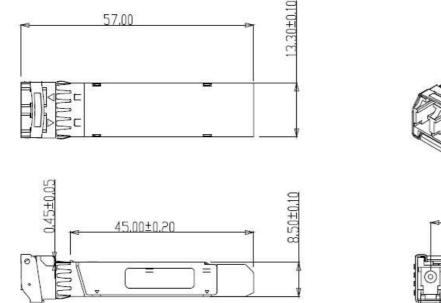
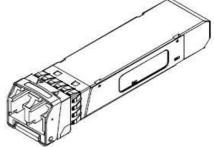


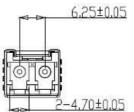
Figure4. Host-Module Interface



Optical Network Transceiver Innovator







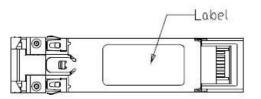


Figure5. Mechanical Specifications

Regulatory Compliance

GIGALIGHT SFP+ transceiver is designed to be Class I Laser safety compliant and is certified per the following standards:

Feature	Agency	Standard	Certificate / Comments
Laser Safety	FDA	CDRH 21 CFR 1040 annd Laser Notice No. 50	1120292-000
Product Safety	UL	UL and CUL EN60950-2:2007	E347511
Environmental protection	SGS	RoHS Directive 2002/95/EC	GZ1001008918/CHEM
EMC	WALTEK	EN 55022:2006+A1:2007 EN 55024:1998+A1+A2:2003	WT10093759-D-E-E



Optical Network Transceiver Innovator

Ordering information

Part Number	Product Description				
GPP-318G-LRC	1310nm, 2.125/4.25/8.5Gbs, SFP+ 10km, 0°C ~ +70°	С			

References

- 1. "Specifications for Enhanced Small Form Factor Pluggable Module SFP+", SFF-8431, Rev 4.1, July 6, 2009.
- 2. "Improved Pluggable Formfactor", SFF-8432, Rev 4.2, Apr 18, 2007
- 3. IEEE802.3ae 2002
- 4. "Diagnostic Monitoring Interface for Optical Transceivers" SFF-8472, Rev 10.3, Dec 1,2007

Important Notice

Performance figures, data and any illustrative material provided in this data sheet are typical and must be specifically confirmed in writing by GIGALIGHT before they become applicable to any particular order or contract. In accordance with the GIGALIGHT policy of continuous improvement specifications may change without notice.

The publication of information in this data sheet does not imply freedom from patent or other protective rights of GIGALIGHT or others. Further details are available from any GIGALIGHT sales representative.

sales@gigalight.com.cn http://www.gigalight.com.cn